Mundaring Community Financial Services Limited



Projects Funded

157

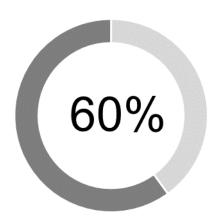


Community Project Investment

\$181,541.94


Biggest Impact Area

Community Facilities & Infrastructure



Total Investment by Theme

- Donations
- Grants
- Sponsorships

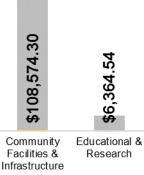


This chart (above) demonstrates the highest percentage of funds distributed across the three themes, (Donations, Grants and Sponsorships), into a particular sector; the sector with the largest portion of contributions.

- Donations
- Grants
- Sponsorships

This graph (right) showcases the total contributions by theme (Donations, Grants and Sponsorships), broken down by sector (Health & Wellbeing, Sport & Recreation etc.), to highlight overall investment.













Sport & Recreation