Community Balance Sheet 2017/18

More than \$205 million in Community Bank® contributions

AGT Financial Services Ltd



Projects Funded

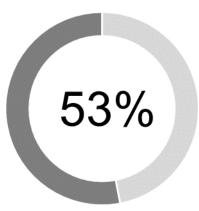


Community **Project** Investment

\$28,699.00

Biggest Impact Area

Sport & Recreation

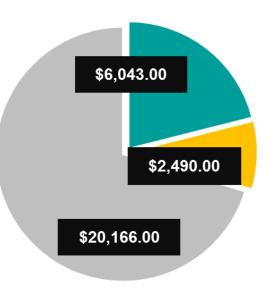


Total Investment by Theme

Donations

Grants

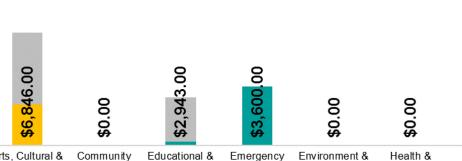
Sponsorships



This chart (above) demonstrates the highest percentage of funds distributed across the three themes, (Donations, Grants and Sponsorships), into a particular sector; the sector with the largest portion of contributions.

- Donations
- Grants
- Sponsorships

This graph (right) showcases the total contributions by theme (Donations, Grants and Sponsorships), broken down by sector (Health & Wellbeing, Sport & Recreation etc.), to highlight overall investment.



Research

Services & Support

Animal Welfare Wellbeing

Sport & Recreation