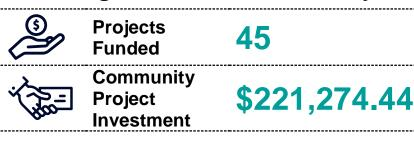
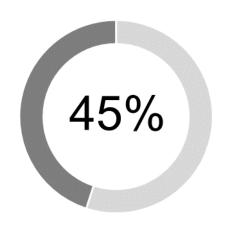
## **Coolalinga & Districts Community Finance Limited**



## Biggest Impact Area Sport & Recreation

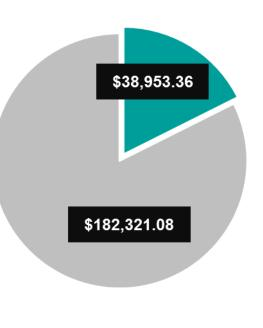


## Total Investment by Theme

Donations

Grants

Sponsorships



This chart (above) demonstrates the highest percentage of funds distributed across the three themes, (Donations, Grants and Sponsorships), into a particular sector; the sector with the largest portion of contributions.

- Donations
- Grants
- Sponsorships

This graph (right) showcases the total contributions by theme (Donations, Grants and Sponsorships), broken down by sector (Health & Wellbeing, Sport & Recreation etc.), to highlight overall investment.

