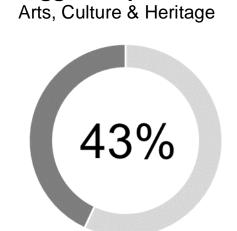
Creswick & District Financial Services Limited



Biggest Impact Area



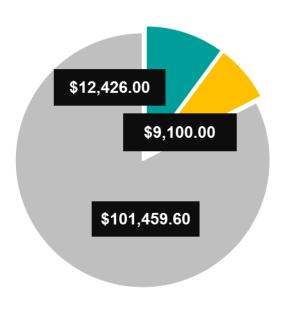


Total Investment by Theme

Donations

Grants

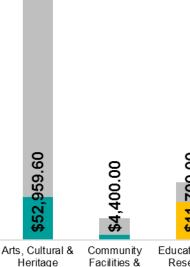
Sponsorships



This chart (above) demonstrates the highest percentage of funds distributed across the three themes, (Donations, Grants and Sponsorships), into a particular sector; the sector with the largest portion of contributions.

- Donations
- Grants
- Sponsorships

This graph (right) showcases the total contributions by theme (Donations, Grants and Sponsorships), broken down by sector (Health & Wellbeing, Sport & Recreation etc.), to highlight overall investment.







Environment &

Animal Welfare

Health & Wellbeing

Sport & Recreation