## **Edenhope & District Financial Services Limited**



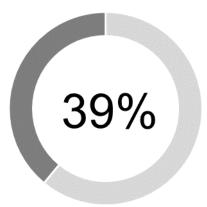
**Projects Funded** 



Community **Project** Investment

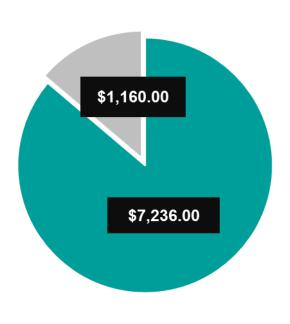
\$8,396.00

## **Biggest Impact Area Sport & Recreation**



Total Investment by Theme

- Donations
- Grants
- Sponsorships



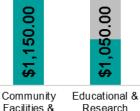
This chart (above) demonstrates the highest percentage of funds distributed across the three themes, (Donations, Grants and Sponsorships), into a particular sector; the sector with the largest portion of contributions.

- Donations
- Grants
- Sponsorships

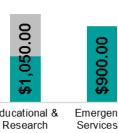
This graph (right) showcases the total contributions by theme (Donations, Grants and Sponsorships), broken down by sector (Health & Wellbeing, Sport & Recreation etc.), to highlight overall investment.



Heritage



Infrastructure











Sport & Recreation