## **Geographe Bay Community Enterprises Limited**



**Projects Funded** 

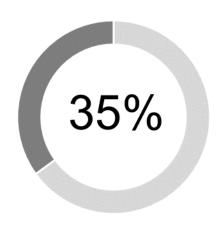


Community **Project** Investment

\$60,851.60

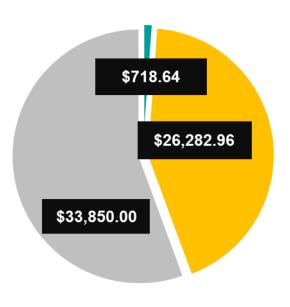
## **Biggest Impact Area**

**Education & Research** 



Total Investment by Theme

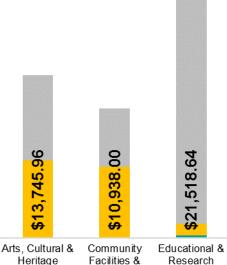
- Donations
- Grants
- Sponsorships



This chart (above) demonstrates the highest percentage of funds distributed across the three themes, (Donations, Grants and Sponsorships), into a particular sector; the sector with the largest portion of contributions.

- Donations
- Grants
- Sponsorships

This graph (right) showcases the total contributions by theme (Donations, Grants and Sponsorships), broken down by sector (Health & Wellbeing, Sport & Recreation etc.), to highlight overall investment.













Wellbeing Recreation