Indigo Community Development Group Limited



Projects Funded

26

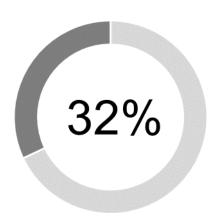


Community **Project** Investment

\$39,054.73

Biggest Impact Area

Health & Wellbeing

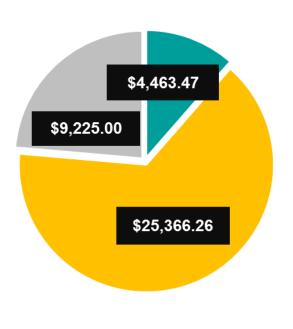


Total Investment by Theme

Donations

Grants

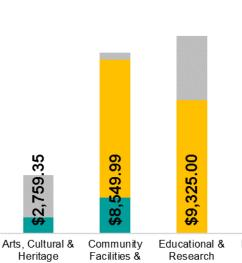
Sponsorships



This chart (above) demonstrates the highest percentage of funds distributed across the three themes, (Donations, Grants and Sponsorships), into a particular sector; the sector with the largest portion of contributions.

- Donations
- Grants
- Sponsorships


This graph (right) showcases the total contributions by theme (Donations, Grants and Sponsorships), broken down by sector (Health & Wellbeing, Sport & Recreation etc.), to highlight overall investment.











Sport & Recreation