Mallacoota Community Enterprises Limited



Projects Funded

58

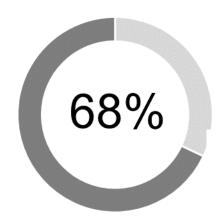


Community Project Investment

\$33,028.00

Biggest Impact Area

Community Facilities & Infrastructure



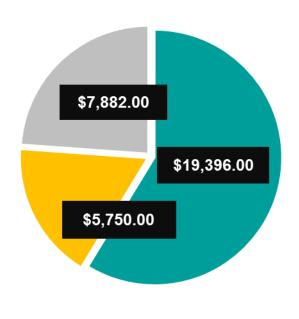
This chart (above) demonstrates the highest percentage of funds distributed across the three themes, (Donations, Grants and Sponsorships), into a particular sector; the sector with the largest portion of contributions.

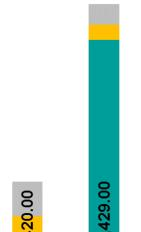
- Donations
- Grants
- Sponsorships

This graph (right) showcases the total contributions by theme (Donations, Grants and Sponsorships), broken down by sector (Health & Wellbeing, Sport & Recreation etc.), to highlight overall investment.

Total Investment by Theme

- Donations
- Grants
- Sponsorships





Arts, Cultural & Community
Heritage Facilities &
Infrastructure

\$2,679.00

00.0\$

Services &

Support

\$0.00

Environment & Animal Welfare 00.0\$
Health &

Wellbeing

Sport & Recreation