## **Mandurah Community Financial Services Limited**



**Projects Funded** 

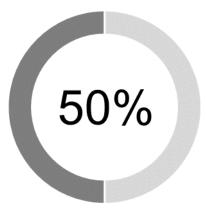


Community **Project** Investment

\$136,014.37

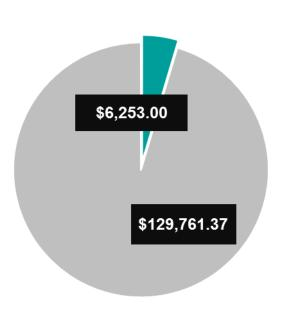
## **Biggest Impact Area Sport & Recreation**





## Total Investment by Theme

- Donations
- Grants
- Sponsorships



This chart (above) demonstrates the highest percentage of funds distributed across the three themes, (Donations, Grants and Sponsorships), into a particular sector; the sector with the largest portion of contributions.

- Donations
- Grants
- Sponsorships

This graph (right) showcases the total contributions by theme (Donations, Grants and Sponsorships), broken down by sector (Health & Wellbeing, Sport & Recreation etc.), to highlight overall investment.







Community Facilities & Infrastructure



Educational & Research



Emergency Services & Support




Environment & Animal Welfare



Wellbeing





Recreation