Mission Beach Community Enterprises Limited



Projects Funded

32

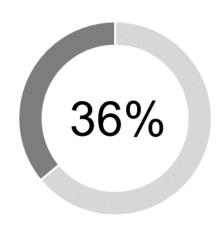


Community
Project
Investment

\$28,213.56

Biggest Impact Area

Community Facilities & Infrastructure



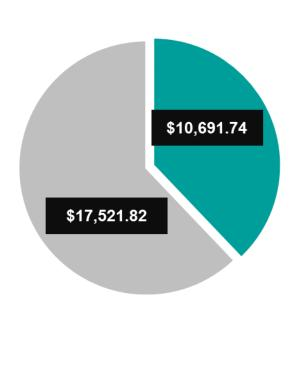
This chart (above) demonstrates the highest percentage of funds distributed across the three themes, (Donations, Grants and Sponsorships), into a particular sector; the sector with the largest portion of contributions.

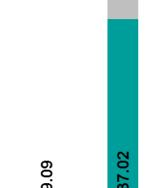
- Donations
- Grants
- Sponsorships

This graph (right) showcases the total contributions by theme (Donations, Grants and Sponsorships), broken down by sector (Health & Wellbeing, Sport & Recreation etc.), to highlight overall investment.

Total Investment by Theme

- Donations
- Grants
- Sponsorships





Arts, Cultural & Community
Heritage Facilities &
Infrastructure



Educational & Research \$1,500.00

Environment & Animal Welfare

Emergency

Services &

Support

\$1,267.00

Health & Wellbeing

Ith & Sport & Recreation