Annual Report 2023

Roleystone-Karragullen Financial Services Limited

Community Bank Roleystone-Karragullen

ABN 66 121 609 390

Contents 03 Chair's report 04Manager's report Giving back to shareholders 05 and the community Bendigo & Adelaide 07 Bank report 08 Directors' report 13 CBNC Chair's message Auditor's independence 14 declaration 15 Financial statements Notes to the financial 19 statements 39 Directors' declaration

Independent audit report

40

Chair's report

Roleystone-Karragullen Financial Services Limited Notes from the Chair AGM 2023

On behalf of the Board of Directors, our Branch Manager Stephen Chapman and his team,

I thank you for your ongoing support of your Community Bank.

The Board has several new Board members appointed in 2022 and set an ambitious work target this year, delivering:

- Strategic Plan 2023-2025
- Business Plan 2023-2024
- Risk Management Framework and Plan
- Marketing Plan

In addition, the review and adoption of updated policies and procedures and an ongoing schedule for development and review have been established. With a focus on best-practice governance, we partnered with our neighbouring Community Banks Companies in Canning Vale and Byford for professional development opportunities with the Governance Institute of Australia. I wish to thank the Board of Directors for volunteering a significant amount of their time to contribute to the Roleystone-Karragullen Financial Services Limited(RKFSL).

I would like to record my appreciation to all Board members, including Kaisa Freeman and Mike Cirillo (thank you for your long and loyal service) and Gail Sampson, Margitta Docters van Leeuwen, and Srikrishnan Vaidyanathan.

We've also achieved some major milestones in 2023, including Bendigo Bank's unique Community Bank Model celebrating its 25th year of community-owned and operated banking in Australia. The bank's success can be attributed to its profit-for-a-purpose model. Our own Community Bank Roleystone-Karragullen is celebrating 16 years and RKFSL has invested more than half a million dollars back into our community.

Our Branch Manager, Stephen Chapman, celebrated his 5th year with us in 2023, and we congratulate him on his achievements over this time.

Changes to the Board include Laurie Scidone and Veronica Hansen and we thank them for their service to the local Community Bank. When people are willing to step up for the benefit of the local community, the value cannot be underestimated. In 2023, Helen Gissing also departed the branch for a new work opportunity, and we thank her for her many years of dedication to the community and bank.

In 2023, we welcomed Claire Hurst into a Board support role, and have been grateful for her professional expertise. We thank Mel Anstey (a long-term former Treasurer and now an advisor to the Company) and her team for their work providing high-quality financial services and advice. The Board continues to provide solid financial management of the business.

Strong financial stewardship by my predecessors, Pam Edwards and Laurie Scidone, and their Boards of Directors enabled the company to donate significantly for future funding through the Community Enterprise Foundation.

Finally, on behalf of the Board of Directors, I wish to acknowledge and sincerely thank Stephen and the team, Tom, Deborah and Chelsea, for their hard work and dedication throughout the year

Kate Mills

Director

Chair - Roleystone-Karragullen Financial Services Limited

Manager's report

For year ending 30 June 2023

The last financial year produced a solid result for our Community Bank Roleystone-Karragullen despite challenging circumstances, increased competition and fluctuating interest rates over this period.

The business has demonstrated growth across all areas of the business accompanied by a positive net profit, total income was up (21.46%) against our targeted budget. Our customer numbers grew by 3.47% and our Products Per Customer increased by 5.1% on last year with this translating into an increase in numbers of customers utilising both our deposit and lending products. Funds under management, as at 30 June 2023, reached \$168.487 million which is an increase on the prior year of 9.10% and pleasing when considering the financial environment the Branch has had to navigate through over the last 12 months.

As noted, it is pleasing to see revenue opportunities being generated across a diverse range of sources and products. Our "In Branch" Consumer Lending space secured and approved \$5.9 million in new lending with contributions covering home loans, personal loans, small business lending and equipment finance.

The branch would like to thank the continued support of those customers and shareholders who have availed themselves of our service and enabled us to again grow the business over the last 12 months.

Special thanks go to staff members Tom Watkins, Deb de Boer and Chelsea Rapley, who are the real driving force of the branch and constantly go above and beyond in ensuring our customers financial needs, requirements and well-being are met as well as the members of the Board who have supported the branch's efforts throughout the year.

My observations across the entire business over the last 12 months remains very positive given the Community Bank Model, our staff are committed to customer service and providing quality products and a Board dedicated to supporting the community, I consider myself very fortunate to have the experience and support of the staff, the bank and the board.

With an ever-increasing platform of diverse and highly competitive products and services that we can provide to our customers we are a viable alternative to the competition. Our difference is the personalised face to face service we provide for our customers and our Community Bank Company's ability to support community projects and initiatives.

We again urge our shareholders, customers and the local community to continue to support our unique Community Bank Model as doing so will only increase the strength of the Community Bank Roleystone-Karragullen and enable both the Branch and the Board to continue to support the community.

Stephen Chapman Branch Manager

Giving back to shareholders and the community

As a community business, we have three objectives

- Providing exceptional banking services to our community,
- Growing our capacity to invest in community projects and
- Providing a reasonable financial return to shareholders.

Since 2006, we have invested over \$500,000 in the Roleystone and Karragullen communities.

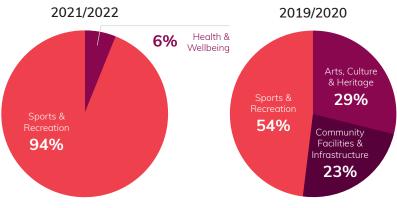
We strive to create and share value with everyone connected with our business, including our shareholders, many of whom live locally.

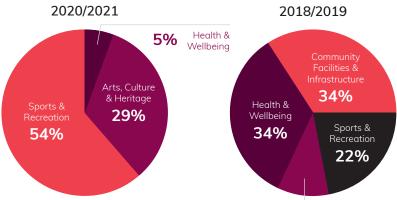
Community contributions			
Financial Year	Value		
2022/2023	\$30,133		
2021/2022	\$7,050		
2020/2021	\$10,013*		
2019/2020	\$62,252		
2018/2019	\$68,452		

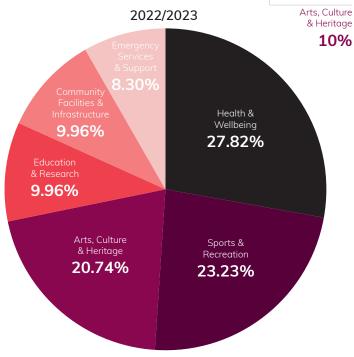
Dividend payments 2019-2020			
Financial Year	Amount Per Share		
2022/2023	20 c		
2021/2022	5c		
2020/2021	5c		
2019/2020	7c		
2018/2019	5c		

^{*}FY 20/21 and FY 21/22 contributions by category exclude \$25,000 invested in and \$80,000 (FY20/21) and \$61,145 (FY21/22) raised through our community raffle.

Community Investment







Bendigo & Adelaide Bank report

Community Bank Report 2023 BEN Message August 2023

Community and customer will always be at the heart of what we do at Bendigo and Adelaide Bank.

Together, we're setting up Community Banking for the future - growing our impact as a leading social impact movement to transform communities across Australia.

As we continue to evolve to meet the needs of our customers, we should feel proud that more Australians are choosing to do their banking with us and trust us with their financial goals. Our position as Australia's most trusted bank (Roy Morgan) reflects the esteem we are held in by our customers, and communities.

This year has been particularly significant for us. After five years apart, we had the opportunity to come together in person and connect through our State Connect program and in Bendigo at our National Conference in September. It has also been a record-breaking year for Community Bank with more than \$32 million invested into local communities nationwide. This is our highest year on record and underscores our ongoing commitment to our customers and communities.

Reflecting on the 25 years since we opened our first Community Bank, I'm so grateful to the hard work of many passionate Directors (past and present). Everything we have done and continue to do is focused on our purpose to feed into the prosperity of our customers and communities, not off it.

On behalf of the Bank, thank you for continuing to play an essential role in supporting your community. I look forward to seeing us grow together and make a positive impact for generations to come.

Justine Minne

Bendigo and Adelaide Bank

Directors' report

The directors present their report, together with the financial statements, on the company for the year ended 30 June 2023.

Directors

The following persons were directors of the company during the whole of the financial year and up to the date of this report, unless otherwise stated:

Name: Kate Mills

Title: Non-executive director (appointed 10 October 2022)

Experience and expertise: BComm, BSocSci, GAICD. Kate has operated her consultancy business for over a

decade, providing strategic and management advice, stakeholder engagement, project management, governance and research expertise. Specialising in business case development and securing project funding, Kate has secured over \$70m in funding for a range of projects. Kate is active in her local communities, having serving

on several boards. Most recently, she served as Deputy Chair of the State

Government Goldfields-Esperance Development Commission. Kate has broad policy experience and knowledge across a range of private, government and not-for-profit

sectors.

Special responsibilities: Chair

Name: Michael Frank Cirillo
Title: Non-executive director

Experience and expertise: Business owner of 'Muffler Mike's Exhaust Shop' for 17 years. Bachelor of Business -

Economics of Finance. Leasing and Finance Officer - Bankwest. Mortgage and Housing Loan Officer - Challenge Bank. Thornlie TAFE Cert 2 and 3 Welding and

Fabrication.

Special responsibilities: Share registry.

Name: Kaisa Maaria Freeman Title: Non-executive director

Experience and expertise: 30 years of global, regional and local experience in corporate strategy, strategic

marketing, ESG and stakeholder relations in agribusiness, engineering and resources sectors. A senior manager at CSBP Fertilisers, a Wesfarmers company. MBA (ANU), MPolSc (Econ., HU), Post Graduate Diploma in International Trade and Diploma in Sustainability. Completed AusIMM's Professional Certificate in ESG and Social Performance in 2021, AICD's Director Pipeline Programme in 2013 and Company

Director's Course in 2014. Former director for IMP Industrial Marketing Ltd.

Special responsibilities: Company Secretary (Appointed on 20 November 2019). Elected member of Bendigo

Bank's WA State Marketing Committee from 2021-2023. Appointed member of

Bendigo Bank's National Marketing Forum 2023.

Name: Gail Beverley Sampson

Title: Non-executive director (appointed 5 October 2022)

Experience and expertise: Graylands Teachers College and a Bachelor of Arts Social Sciences from Curtin

University. 22 years' experience in primary school administration. Before retirement in 2021, Gail was Principal of Cooloongup Primary School. She was instrumental in the presentation to the Department of Education in 2015 to secure independent status for this school. In 2018, Gail accepted the invitation for the school to become part of the DoE Specialised program for students with autism spectrum disorder. As a member of the Rotary Club of Armadale, Gail has held the roles of President, Secretary and International/ Foundation Director which included oversight of two international projects in South-East Asia and an ongoing community project with the Fathering

Project working with schools, mainly in the City of Armadale.

Special responsibilities: Nil

Roleystone-Karragullen Financial Services Limited Directors' report

Margitta Sybil Docters Van Leeuwen Name:

Non-executive director (appointed 13 October 2022) Title:

Experience and expertise: BA Communications and Cultural Studies, APMG Change Practitioner and PRINCE2

Practitioner accreditations. Margitta is an accomplished communications specialist with over 18 years in leadership roles specialising in strategic communications, issues management, organisational transformation, and stakeholder engagement and consultation in the state government. She has significant experience in governance,

project management and policy development.

Special responsibilities:

Name: Vaidyanathan Srikrishnan Chelakkara

Title: Non-executive director (appointed 5 October 2022)

B.COM, MBA, CMA, FCMA, FIPA, MAICD. Sri has over 30 years' experience in Experience and expertise:

growth, control, and financial management of companies in a range of industries, including almost ten years as Asia Pacific CFO with Altrad Services – a leader in services to the oil & amp; gas, mining, minerals, and power sectors. Now as a CFO Advisor, Sri works for various clients to help them see the big picture, the pieces that make it up, and to implement the solutions that will transform and tie it all together.

Special responsibilities: Treasurer

Name: Veronica Mary Hansen

Title: Non-executive director (appointed 15 September 2022, resigned 7 August 2023) Experience and expertise:

BBusiness Administration, Dip Accounting, Management Effectiveness and

Leadership programs. Over 25 years of experience in Buying, Financial Analysis & Merchandise Management at State level, Training & Development and Store Operations Management roles with major Supermarket and Discount Retail Chains. Involved in the local community on several committees including the Roleystone Markets, the newly formed Waterwheel Community Shed and former Treasurer for

the Roleystone Country Club for nearly 2 years to July 2022.

Special responsibilities:

Name: Lorenzo 'Laurie' Scidone

Title: Non-executive director (resigned 20 March 2023)

Experience and expertise: With over thirty years' experience in public administration across all arms of

> government. Commenced his career with the legislative arm before transferring to the executive arm. Laurie currently works within and for the third, independent arm of government, the judicial arm. Based at the states superior court Laurie has experience across the general and appellant jurisdictions as well as the probate jurisdiction. Laurie's experience extends to budget and asset management where his

project management qualification was put to good use. Laurie's community

engagement includes chair of the Community Garden and its establishment at Cross Park, a member of the Roleystone Men's Community Shed and a member of Rotary International. Served four years in public office as an elected representative, City of Armadale, currently serve as a Council Member and a former Chair of an Anglican

Schools Commission School Board.

Special responsibilities: Former Chair

Company secretary

The company secretary is Kaisa Freeman. Kaisa was appointed to the position of company secretary on 20 November 2019.

Principal activity

The principal activity of the company during the financial year was facilitating Community Bank services under management rights of Bendigo and Adelaide Bank Limited (Bendigo Bank).

There have been no significant changes in the nature of this activity during the financial year.

Review of operations

The profit for the company after providing for income tax amounted to \$419,418 (30 June 2022: \$81,544).

Roleystone-Karragullen Financial Services Limited Directors' report

The company has seen a significant increase in its revenue during the financial year. This is a result of the Reserve Bank of Australia (RBA) increasing the cash rate by 3.25% during the financial year moving from 0.85% to 4.10% as at 30 June 2023. The increased cash rate has had a direct impact on the revenue received by the company, increasing the net interest margin income received under the revenue share arrangement the company has with Bendigo Bank.

Dividends

During the financial year, the following dividends were provided for and paid. The dividends have been provided for in the financial statements.

2022 \$

Unfranked dividend of 5 cents per share

32,943

Significant changes in the state of affairs

There were no significant changes in the state of affairs of the company during the financial year.

Matters subsequent to the end of the financial year

No matter or circumstance has arisen since 30 June 2023 that has significantly affected, or may significantly affect the company's operations, the results of those operations, or the company's state of affairs in future financial years.

Likely developments

The company will continue its policy of facilitating banking services to the community.

Environmental regulation

The company is not subject to any significant environmental regulation under Australian Commonwealth or State law.

Meetings of directors

The number of directors' meetings attended by each of the directors' of the company during the financial year were:

	Board	
	Eligible	Attended
Kate Mills	7	5
Michael Frank Cirillo	11	11
Kaisa Maaria Freeman	11	9
Vaidyanathan Srikrishnan Chelakkara	7	5
Gail Beverley Sampson	7	6
Margitta Sybil Docters Van Leeuwen	7	7
Veronica Mary Hansen	7	7
Lorenzo 'Laurie' Scidone	8	8

Directors' benefits

No director has received or become entitled to receive, during or since the financial year, a benefit because of a contract made by the company, controlled entity or related body corporate with a director, a firm which a director is a member or an entity in which a director has a substantial financial interest except as disclosed in note 24 to the financial statements. This statement excludes a benefit included in the aggregate amount of emoluments received or due and receivable by directors shown in the company's accounts, or the fixed salary of a full-time employee of the company, controlled entity or related body corporate.

Roleystone-Karragullen Financial Services Limited Directors' report

Directors' interests

The interest in company shareholdings for each director are:

	Balance at the start of the year	Changes	Balance at the end of the year
Kate Mills	-	-	-
Michael Frank Cirillo	1,000	-	1,000
Kaisa Maaria Freeman	· -	-	· -
Vaidyanathan Srikrishnan Chelakkara	-	-	-
Gail Beverley Sampson	-	-	-
Margitta Sybil Docters Van Leeuwen	-	-	-
Veronica Mary Hansen	-	-	-
Lorenzo 'Laurie' Scidone	-	-	_

Indemnity and insurance of directors and officers

The company has indemnified all directors and the manager in respect of liabilities to other persons (other than the company or related body corporate) that may arise from their position as directors or manager of the company except where the liability arises out of conduct involving the lack of good faith.

Disclosure of the nature of the liability and the amount of the premium is prohibited by the confidentiality clause of the contract of insurance.

Proceedings on behalf of the company

No person has applied to the Court under section 237 of the *Corporations Act 2001* for leave to bring proceedings on behalf of the company, or to intervene in any proceedings to which the company is a party for the purpose of taking responsibility on behalf of the company for all or part of those proceedings.

No proceedings have been brought or intervened in on behalf of the company with leave of the Court under section 237 of the *Corporations Act 2001*.

Indemnity and insurance of auditor

The company has not, during or since the end of the financial year, indemnified or agreed to indemnify the auditor of the company or any related entity against a liability incurred by the auditor.

During the financial year, the company has not paid a premium in respect of a contract to insure the auditor of the company or any related entity.

Non-audit services

The company may decide to employ the auditor on assignments additional to their statutory duties where the auditor's expertise and experience with the company are important. Details of the amounts paid or payable to the auditor (Andrew Frewin Stewart) for audit and non-audit services provided during the year are set out in note 25 to the accounts.

The board has considered the non-audit services provided during the year by the auditor and is satisfied that the provision of the non-audit services is compatible with, and did not compromise, the auditor independence requirements of the *Corporations Act 2001* for the following reasons:

- all non-audit services have been reviewed by the board to ensure they do not impact on the impartiality, integrity and
 objectivity of the auditor
- the non-audit services provided do not undermine the general principles relating to auditor independence as set out in APES 110 Code of Ethics for Professional Accountants, as they did not involve reviewing or auditing the auditor's own work, acting in a management or decision making capacity for the company, acting as an advocate for the company or jointly sharing risks and rewards.

Auditor's independence declaration

A copy of the auditor's independence declaration as required under section 307C of the *Corporations Act 2001* is set out immediately after this directors' report.

Roleystone-Karragullen Financial Services Limited Directors' report

This report is made in accordance with a resolution of directors, pursuant to section 298(2)(a) of the *Corporations Act 2001*.

On behalf of the directors

Kate Mills Chair

28 August 2023

Chair's message



As a shareholder in your local Community Bank, you belong to an incredible social enterprise network that to date has reinvested more than \$300 million in our local communities.

And now, as we celebrate our 25th anniversary milestone, we are evolving even further by sharpening our focus on our community enterprises – separate to the banking side of the business. We are uniting our Community Bank companies through a shared vision of being the most influential network of social enterprises in Australia. This means we'll have a bigger and better story to tell about how we collectively deliver impact.

Our future is together because of our extraordinary strength and aligned partnership with each other, and with our partner, Bendigo and Adelaide Bank. Our partnership with the Bank has been fashioned out of shared effort, risk and reward and it continues to serve us well.

And now even with the digital evolution upon us, the foundation of our future still relies on the guiding principles of the Community Bank model. We are community enterprises and the custodians of this incredible model that collaborates with local communities for social good. The objective of our Community Bank network remains the same. Our evolution will be evidenced by the channels that we use to connect with our customers and communities, digital by design and human where it matters.

The Community Bank network was a first mover in Australia with its unique social enterprise model. The first Community Bank opened its doors in 1998, and since then, the network has grown to 307 Community Bank branches. The network represents a diverse cross-section of Australia with 240 social enterprises, 70,000+ shareholders, 1600+ volunteer directors, 1600+ staff and 905,000 customers located in metro, regional, rural and remote locations across the country.

The Community Bank network creates impact though grants, donations and sponsorships that connect with and care for generations of Australians. Network investment ranges from sport, scholarships and school programs, through to community groups, cultural organisations and local councils. We also facilitate and attract partnerships to help support much needed community projects.

The Community Bank National Council (CBNC) is the voice of the Community Bank network. The role of the CBNC is to advocate and influence on behalf of the 240 community enterprises with its partner. It has also been the role of the CBNC to oversee the development of the Community Network Strategy which exists to ensure the ongoing sustainability of this unique collective of social enterprises.

In September this year our Community Bank network celebrates 25 years. It's a tremendous milestone and one which we're hugely proud of achieving. We have never been stronger and we look forward to continuing to serve our shareholders, customers and communities as we embrace our exciting future.

Warm regards

Sarah Franklyn
CBNC Chair

Auditor's independence declaration



Andrew Frewin Stewart 61 Bull Street Bendigo VIC 3550 ABN: 65 684 604 390 afs@afsbendigo.com.au (03) 5443 0344

> Joshua Griffin Lead Auditor

Independent auditor's independence declaration under section 307C of the *Corporations Act 2001* to the Directors of Roleystone-Karragullen Financial Services Limited

As lead auditor for the audit of Roleystone-Karragullen Financial Services Limited for the year ended 30 June 2023, I declare that, to the best of my knowledge and belief, there have been:

- i) no contraventions of the auditor independence requirements of the *Corporations Act 2001* in relation to the audit; and
- ii) no contraventions of any applicable code of professional conduct in relation to the audit.

Andrew Frewin Stewart

61 Bull Street, Bendigo, Vic, 3550

Dated: 28 August 2023

Financial statements

Roleystone-Karragullen Financial Services Limited Statement of profit or loss and other comprehensive income For the year ended 30 June 2023

	Note	2023 \$	2022 \$
Revenue from contracts with customers	6	1,258,778	675,216
Other revenue Finance revenue		-	1,250 800
Total revenue	- -	11,326 1,270,104	677,266
Employee benefits expense Advertising and marketing costs Occupancy and associated costs System costs	7	(395,482) (13,021) (27,050) (15,873)	(348,513) (14,213) (29,028) (17,932)
Depreciation and amortisation expense Finance costs	7 7	(48,457) (5,779)	(40,563) (4,383)
General administration expenses Total expenses before community contributions and income tax expense	, - -	(83,646) (589,308)	(75,091) (529,723)
Profit before community contributions and income tax expense		680,796	147,543
Charitable donations and sponsorships expense	7	(121,449)	(38,818)
Profit before income tax expense		559,347	108,725
Income tax expense	8	(139,929)	(27,181)
Profit after income tax expense for the year	19	419,418	81,544
Other comprehensive income for the year, net of tax	-		
Total comprehensive income for the year	:	419,418	81,544
		Cents	Cents
Basic earnings per share Diluted earnings per share	27 27	63.66 63.66	12.38 12.38

Roleystone-Karragullen Financial Services Limited Statement of financial position As at 30 June 2023

	Note	2023 \$	2022 \$
Assets			
Current assets Cash and cash equivalents Trade and other receivables Current tax assets	9 10 8	1,005,615 127,800	528,533 50,989 5,370
Total current assets		1,133,415	584,892
Non-current assets Property, plant and equipment Right-of-use assets Intangible assets Deferred tax assets Total non-current assets	11 12 13 8	44,569 114,818 48,208 20,620 228,215	48,922 141,516 61,639 19,455 271,532
Total assets		1,361,630	856,424
Liabilities			
Current liabilities Trade and other payables Lease liabilities Current tax liabilities Employee benefits Total current liabilities	14 15 8 16	68,425 28,184 126,964 45,822 269,395	48,104 26,158 - 38,891 113,153
Non-current liabilities Trade and other payables Lease liabilities Employee benefits Lease make good provision Total non-current liabilities	14 15 16 17	29,001 96,542 8,838 21,896 156,277	43,502 124,270 4,881 21,135 193,788
Total liabilities		425,672	306,941
Net assets		935,958	549,483
Equity Issued capital Retained earnings/(accumulated losses)	18 19	658,861 277,097	658,861 (109,378)
Total equity	:	935,958	549,483

Roleystone-Karragullen Financial Services Limited Statement of changes in equity For the year ended 30 June 2023

	Note	Issued capital \$	Retained earnings \$	Total equity \$
Balance at 1 July 2021		658,861	(157,979)	500,882
Profit after income tax expense Other comprehensive income, net of tax			81,544	81,544
Total comprehensive income			81,544	81,544
Transactions with owners in their capacity as owners: Dividends provided for	21		(32,943)	(32,943)
Balance at 30 June 2022		658,861	(109,378)	549,483
Balance at 1 July 2022		658,861	(109,378)	549,483
Profit after income tax expense Other comprehensive income, net of tax		<u>-</u>	419,418	419,418
Total comprehensive income			419,418	419,418
Transactions with owners in their capacity as owners: Dividends provided for and paid	21		(32,943)	(32,943)
Balance at 30 June 2023		658,861	277,097	935,958

Roleystone-Karragullen Financial Services Limited Statement of cash flows For the year ended 30 June 2023

	Note	2023 \$	2022 \$
Cash flows from operating activities Receipts from customers (inclusive of GST) Payments to suppliers and employees (inclusive of GST) Interest received Income taxes paid		1,317,324 (752,606) 1,944 (8,760)	738,182 (611,957) 800 (21,154)
Net cash provided by operating activities	26	557,902	105,871
Cash flows from investing activities Payments for property, plant and equipment Payments for intangible assets		(359) (13,182)	(1,755) <u>-</u>
Net cash used in investing activities		(13,541)	(1,755)
Cash flows from financing activities Dividends paid Repayment of lease liabilities	21 15	(32,943) (34,336)	(32,943) (36,429)
Net cash used in financing activities		(67,279)	(69,372)
Net increase in cash and cash equivalents Cash and cash equivalents at the beginning of the financial year		477,082 528,533	34,744 493,789
Cash and cash equivalents at the end of the financial year	9	1,005,615	528,533

Notes to the financial

Roleystone-Karragullen Financial Services Limited Notes to the financial statements 30 June 2023

Note 1. Reporting entity

The financial statements cover Roleystone-Karragullen Financial Services Limited (the company) as an individual entity, which is a for-profit entity for financial reporting purposes under Australian Accounting Standards.

The company is an unlisted public company limited by shares, incorporated and domiciled in Australia. Its registered office and principal place of business is:

Registered office

Principal place of business

1 Kalamunda Road, Kalamunda WA 6076

Shop 8/21 Jarrah Road, Roleystone WA 6111

A description of the nature of the company's operations and its principal activity is included in the directors' report, which is not part of the financial statements.

Note 2. Basis of preparation and statement of compliance

The financial statements are general purpose financial statements which have been prepared in accordance with Australian Accounting Standards and Interpretations adopted by the Australian Accounting Standards Board (AASB) and the *Corporations Act 2001*. The financial statements comply with International Financial Reporting Standards (IFRS) adopted by the International Accounting Standards Board (IASB). The financial statements have been prepared on an accrual and historical cost basis and are presented in Australian dollars, which is the company's functional and presentation currency.

The financial statements were authorised for issue, in accordance with a resolution of directors, on 28 August 2023. The directors have the power to amend and reissue the financial statements.

Note 3. Significant accounting policies

The company has consistently applied the following accounting policies to all periods presented in these financial statements.

Changes in accounting policies, standards and interpretations

There are a number of amendments to accounting standards issued by the AASB that became mandatorily effective for accounting periods beginning on or after 1 July 2022, and are therefore relevant for the current financial year. The amendments did not have any impact on the amounts recognised in prior periods and are not expected to significantly affect the current or future periods.

Current and non-current classification

Assets and liabilities are presented in the statement of financial position based on current and non-current classification.

An asset is classified as current when, it is expected to be realised or intended to be sold or consumed in the company's normal operating cycle, it is held primarily for the purpose of trading, it is expected to be realised within 12 months after the reporting period or the asset is cash or cash equivalent unless restricted from being exchanged or used to settle a liability for at least 12 months after the reporting period. All other assets are classified as non-current.

A liability is classified as current when, it is either expected to be settled in the company's normal operating cycle, it is held primarily for the purpose of trading, it is due to be settled within 12 months after the reporting period or there is no unconditional right to defer the settlement of the liability for at least 12 months after the reporting period. All other liabilities are classified as non-current.

Deferred tax assets and liabilities are always classified as non-current.

Impairment

Non-derivative financial assets

Expected credit losses (ECL) are the probability-weighted estimate of credit losses over the expected life of a financial instrument. A credit loss is the difference between all contractual cash flows that are due and all cash flows expected to be received. At each reporting date, the entity recognises the movement in the ECL (if any) as an impairment gain or loss in the statement of profit or loss and other comprehensive income.

Note 3. Significant accounting policies (continued)

The company's trade receivables are limited to the monthly profit share distribution from Bendigo Bank, which is received 10 business days post month end. Due to the reliance on Bendigo Bank the company has reviewed credit ratings provided by Standard & Poors, Moody's and Fitch Ratings to determine the level of credit exposure to the company. The company also performed a historical assessment of receivables from Bendigo Bank and found no instances of default. As a result no ECL has been made in relation to trade receivables as at 30 June 2023.

Non-financial assets

At each reporting date, the company reviews the carrying amounts of its tangible assets and intangible assets to determine whether there is any indication those assets have suffered an impairment loss. If any such indication exists, the recoverable amount of the asset is estimated in order to determine the extent of any impairment loss.

If the recoverable amount of an asset is estimated to be less than its carrying amount, the carrying amount of the asset is reduced to its recoverable amount. An impairment loss is recognised in profit or loss immediately.

Goods and Services Tax (GST)

Revenues, expenses and assets are recognised net of the amount of GST, except when the amount of GST incurred on a sale or purchase of assets or services is not payable to or recoverable from the taxation authority. In these circumstances, the GST is recognised as part of the cost of acquisition of the asset or as part of the revenue or expense item.

Receivables and payables are stated inclusive of the amount of GST receivable or payable. The net amount of GST receivable from, or payable to, the taxation authority is included as part of receivables or payables in the statement of financial position. Commitments and contingencies are disclosed net of the amount of GST recoverable from, or payable to, the taxation authority.

Cash flows are included in the statement of cash flows on a gross basis and the GST component of cash flows arising from investing and financing activities, which are recoverable from, or payable to, the taxation authority is classified as part of operating cash flows.

Note 4. Critical accounting judgements, estimates and assumptions

The preparation of the financial statements requires management to make judgements, estimates and assumptions that affect the reported amounts in the financial statements. Management continually evaluates its judgements and estimates in relation to assets, liabilities, contingent liabilities, revenue and expenses. Management bases its judgements, estimates and assumptions on historical experience and on other various factors, including expectations of future events that it believes to be reasonable under the circumstances. Differences between the accounting judgements and estimates and actual results and outcomes are accounted for in future reporting periods. The judgements, estimates and assumptions that have a significant risk of causing a material adjustment to the carrying amounts of assets and liabilities (refer to the respective notes) within the next financial year are discussed below.

Estimation of useful lives of assets

The company determines the estimated useful lives and related depreciation and amortisation charges for its property, plant and equipment and finite life intangible assets. The useful lives could change significantly as a result of technical innovations or some other event. The depreciation and amortisation charge will increase where the useful lives are less than previously estimated lives or assets that have been abandoned or sold will be written off or written down.

Impairment of non-financial assets

The company assesses impairment of non-financial assets at each reporting date by evaluating conditions specific to the company and to the particular asset that may lead to impairment. If an impairment trigger exists, the recoverable amount of the asset is determined as the higher of its fair value less costs of disposal or value-in-use, each of which incorporate a number of key estimates and assumptions.

Recovery of deferred tax assets

Deferred tax assets are recognised for deductible temporary differences only if the company considers it is probable that future taxable amounts will be available to utilise those temporary differences and losses.

Note 4. Critical accounting judgements, estimates and assumptions (continued)

The lease term is a significant component in the measurement of both the right-of-use asset and lease liability. Judgement is exercised in determining whether there is reasonable certainty that an option to extend the lease will be exercised, or an option to terminate the lease will not be exercised, when ascertaining the periods to be included in the lease term. In determining the lease term, all facts and circumstances that create an economical incentive to exercise an extension option, or not to exercise a termination option, are considered at the lease commencement date. Factors considered may include the importance of the asset to the company's operations, comparison of terms and conditions to prevailing market rates, incurrence of significant penalties, existence of significant leasehold improvements and the costs and disruption to replace the asset. The company reassesses whether it is reasonably certain to exercise an extension option, or not exercise a termination option, if there is a significant event or significant change in circumstances.

Incremental borrowing rate

Where the interest rate implicit in a lease cannot be readily determined, an incremental borrowing rate is estimated to discount future lease payments to measure the present value of the lease liability at the lease commencement date. Such a rate is based on what the company estimates it would have to pay a third party to borrow the funds necessary to obtain an asset of a similar value to the right-of-use asset, with similar terms, security and economic environment.

Employee benefits provision

The liability for employee benefits expected to be settled more than 12 months from the reporting date are recognised and measured at the present value of the estimated future cash flows to be made in respect of all employees at the reporting date. In determining the present value of the liability, estimates of attrition rates and inflation have been taken into account.

The company uses historical employee attrition rates in determining the probability of an employee, at a given date, achieving continuous employment eligible for entitlement in accordance with long service leave legislation.

In the absence of sufficient historical employee attrition rates, the company applies a benchmark probability rate from across the Community Bank network to factor in estimating the probability of an employee, at a given date, achieving continuous employment eligible for entitlement in accordance with legislation.

Lease make good provision

A provision has been made for the present value of anticipated costs for future restoration of leased premises. The provision includes future cost estimates associated with closure of the premises. The calculation of this provision requires assumptions such as application of closure dates and cost estimates. The provision recognised for each site is periodically reviewed and updated based on the facts and circumstances available at the time. Changes to the estimated future costs for sites are recognised in the statement of financial position by adjusting the asset and the provision. Reductions in the provision that exceed the carrying amount of the asset will be recognised in profit or loss.

Note 5. Economic dependency

The company has entered into a franchise agreement with Bendigo Bank that governs the management of the Community Bank. The company is economically dependent on the ongoing receipt of income under the franchise agreement with Bendigo Bank. The directors have no reason to believe a new franchise arrangement under mutually acceptable terms will not be forthcoming following expiry in April 2027.

The company operates as a franchise of Bendigo Bank, using the name "Bendigo Bank" and the logo and system of operations of Bendigo Bank, The company manages the Community Bank on behalf of Bendigo Bank, however all transactions with customers conducted through the Community Bank are effectively conducted between the customers and Bendigo Bank.

All deposits are made with Bendigo Bank, and all personal and investment products are products of Bendigo Bank, with the company facilitating the provision of those products. All loans, leases or hire purchase transactions, issues of new credit or debit cards, temporary or bridging finance and any other transaction that involves creating a new debt, or increasing or changing the terms of an existing debt owed to Bendigo Bank, must be approved by Bendigo Bank. All credit transactions are made with Bendigo Bank, and all credit products are products of Bendigo Bank.

The company promotes and sells the products and services, but is not a party to the transaction.

Note 5. Economic dependency (continued)

The credit risk (i.e. the risk that a customer will not make repayments) is for Bendigo Bank to bear as long as the company has complied with the appropriate procedures and relevant obligations and has not exercised a discretion in granting or extending credit.

Bendigo Bank provides significant assistance in establishing and maintaining the Community Bank franchise operations. It also continues to provide ongoing management and operational support and other assistance and guidance in relation to all aspects of the franchise operation, including advice and assistance in relation to:

- the design, layout and fit out of the Community Bank premises
- training for the branch manager and other employees in banking, management systems and interface protocol
- methods and procedures for the sale of products and provision of services
- security and cash logistic controls
- calculation of company revenue and payment of many operating and administrative expenses
- the formulation and implementation of advertising and promotional programs
- sales techniques and proper customer relations
- providing payroll services.

Note 6. Revenue from contracts with customers

	\$	\$ \$
Margin income	1,116,751	476,600
Fee income	44,115	53,281
Commission income	97,912	145,335
	1,258,778	675,216

2022

2022

The company has entered into a franchise agreement with Bendigo Bank. The company delivers banking and financial services of Bendigo Bank to its community. The franchise agreement provides for a share of interest, fee, and commission revenue earned by the company. Interest margin share is based on a funds transfer pricing methodology which recognises that income is derived from deposits held, and that loans granted incur a funding cost. Fees are based on the company's current fee schedule and commissions are based on the agreements in place. All margin revenue is recorded as non-interest income when the company's right to receive the payment is established.

The company acts as an agent under the franchise agreement and revenue arises from the rendering of services through its franchise agreement.

Revenue is recognised on an accruals basis, at the fair value of consideration specified in the franchise agreement. Under *AASB 15 Revenue from Contracts with Customers* (AASB 15), revenue recognition for the company's revenue stream is as follows:

Revenue stream	<u>Includes</u>	Performance obligation	Timing of recognition
Franchise agreement profit	Margin, commission, and fee	When the company satisfies	On completion of the
share	income	its obligation to arrange for	provision of the relevant
		the services to be provided to	service. Revenue is accrued
		the customer by the supplier	monthly and paid within 10
		(Bendigo Bank as franchisor).	business days after the end of
			each month.

All revenue is stated net of the amount of GST. There was no revenue from contracts with customers recognised over time during the financial year.

Revenue calculation

The franchise agreement provides that three forms of revenue may be earned by the company which are margin, commission and fee income. Bendigo Bank decides the form of revenue the company earns on different types of products and services. The revenue earned by the company is dependent on the business that it generates, interest rates and funds transfer pricing and other factors, such as economic and local conditions.

Note 6. Revenue from contracts with customers (continued)

Margin income

Margin on core banking products is arrived at through the following calculation:

Interest paid by customers on loans less interest paid to customers on deposits

plus: any deposit returns i.e. interest return applied by Bendigo Bank for a deposit minus: any costs of funds i.e. interest applied by Bendigo Bank to fund a loan.

The company is entitled to a share of the margin earned by Bendigo Bank. If this reflects a loss, the company incurs a share of that loss.

Commission income

Commission income is in the form of commission generated for products and services sold. This commission is recognised at a point in time which reflects when the company has fulfilled its performance obligation.

The company receives trailing commission for products and services sold. Ongoing trailing commission payments are recognised on receipt as there is insufficient detail readily available to estimate the most likely amount of income without a high probability of significant reversal in a subsequent reporting period. The receipt of ongoing trailing commission income is outside the control of the company, and is a significant judgement area.

Fee income

Fee income is a share of what is commonly referred to as 'bank fees and charges' charged to customers by Bendigo Bank including fees for loan applications and account transactions.

Core banking products

Bendigo Bank has identified some products and services as 'core banking products'. It may change the products and services which are identified as core banking products by giving the company at least 30 days notice. Core banking products currently include Bendigo Bank branded home loans, term deposits and at call deposits.

Ability to change financial return

Under the franchise agreement, Bendigo Bank may change the form and amount of financial return the company receives. The reasons it may make a change include changes in industry or economic conditions or changes in the way Bendigo Bank earns revenue.

The change may be to the method of calculation of margin, the amount of margin, commission and fee income or a change of a margin to a commission or vice versa. This may affect the amount of revenue the company receives on a particular product or service.

Bendigo Bank must not reduce the margin and commission the company receives on core banking products and services to less than 50% (on an aggregate basis) of Bendigo Bank's margin at that time. For other products and services, there is no restriction on the change Bendigo Bank may make.

Note 7. Expenses

Employee benefits expense

	\$	\$
Wages and salaries	346,437	315,882
Superannuation contributions	39,363	32,157
Expenses related to long service leave	(2,371)	(14,974)
Other expenses	<u>12,053</u>	15,448
	<u>395,482</u>	348,513

2023

2022

Note 7. Expenses (continued)

Leases recognition exemption	2023 \$	2022 \$
Expenses relating to low-value leases	5,741	6,942

The company pays for the right to use information technology equipment. The underlying assets have been assessed as low value and exempted from recognition under *AASB 16 Leases*. Expenses relating to low-value exempt leases are included in system costs expenses.

included in system costs expenses.		
Depreciation and amortisation expense		
	2023 \$	2022 \$
Downsistion of your suggests	·	·
Depreciation of non-current assets Leasehold improvements	3,000	3,191
Plant and equipment	1,712	2,028
	4,712	5,219
Depreciation of right-of-use assets		
Leased land and buildings	30,314	21,913
Amortisation of intangible assets		
Franchise fee	2,238	2,238
Franchise renewal fee	11,193 13,431	11,193 13,431
	48,457	40,563
Finance costs		
	2023 \$	2022 \$
Lease interest expense	5,018	3,358
Unwinding of make-good provision	761	1,025
	5,779	4,383
Finance costs are recognised as expenses when incurred using the effective interest rate.		
Charitable donations, sponsorships and grants		
	2023 \$	2022 \$
Direct donation, sponsorship and grant payments	21,449	38,818
Contribution to the Community Enterprise Foundation™	100,000	
	121,449	38,818

The overarching philosophy of the Community Bank model, is to support the local community in which the company operates. This is achieved by circulating the flow of financial capital into the local economy through community contributions (such as donations, sponsorships and grants).

The funds contributed are held by the Community Enterprise Foundation™ (CEF) and are available for distribution as grants to eligible applicants for a specific purpose in consultation with the directors.

Note 7. Expenses (continued)

When the company pays a contribution in to the CEF, the company loses control over the funds at that point. While the directors are involved in the payment of grants, the funds are not refundable to the company.

	2023 \$	2022 \$
Disaggregation of CEF funds		
Contributions paid in	<u>100,000</u> _	
Note 8. Income tax		
	2023 \$	2022 \$
Income tax expense		
Current tax Movement in deferred tax	141,094 (1,165)	20,184 6,997
Aggregate income tax expense	139,929	27,181
Prima facie income tax reconciliation Profit before income tax expense	559,347	108,725
Tax at the statutory tax rate of 25%	139,837	27,181
Tax effect of: Non-deductible expenses	92	-
Income tax expense	139,929	27,181
	2023 \$	2022
Deferred tax assets/(liabilities) Employee benefits Provision for lease make good Accrued expenses Income accruals Lease liabilities Right-of-use assets Other provisions	13,665 5,474 1,350 (2,346) 31,182 (28,705)	10,943 5,284 750 - 37,607 (35,379) 250
Deferred tax asset	20,620	19,455
	2023 \$	2022 \$
Income tax refund due		5,370
	2023 \$	2022 \$
Provision for income tax	126,964	

Note 8. Income tax (continued)

Accounting policy for income tax

The income tax expense or benefit for the period is the tax payable on that period's taxable income based on the applicable income tax rate adjusted by the changes in deferred tax assets and liabilities attributable to temporary differences, unused tax losses and the adjustment recognised for prior periods, where applicable.

Accounting policy for current tax

Current tax assets and liabilities are measured at amounts expected to be recovered from or paid to the taxation authorities. It is calculated using tax rates and tax laws that have been enacted or substantively enacted by the reporting date.

Accounting policy for deferred tax

Deferred tax is recognised in respect of temporary differences between the carrying amounts of assets and liabilities for financial reporting purposes and the amounts used for taxation purposes.

Deferred tax assets are recognised for all deductible temporary differences, carried-forward tax losses, and unused tax credits to the extent that it is probable that future taxable profits will be available against which they can be used.

The carrying amount of deferred tax assets is reviewed at each reporting date and reduced to the extent that it is no longer probable that sufficient taxable profit will be available to allow all or part of the deferred tax asset to be utilised.

Deferred tax is measured at the rates that are expected to be applied to temporary differences when they reverse, using tax rates enacted or substantively enacted at the reporting date, and reflects uncertainty related to income taxes, if any.

Deferred tax assets and liabilities are offset when there is a legally enforceable right to offset current tax and when the balances relate to taxes levied by the same taxation authority and the entity intends to settle its tax assets and liabilities on a net basis.

Note 9. Cash and cash equivalents

	2023 \$	2022 \$
Cash at bank and on hand Term deposits	182,860 822,755	172,722 355,811
	1,005,615	528,533

Accounting policy for cash and cash equivalents

For the purposes of the Statement of Financial Position and Statement of Cash Flows, cash and cash equivalents comprise cash on hand and deposits held with banks.

Note 10. Trade and other receivables

	2023 \$	2022 \$
Trade receivables	118,320	50,989
Accrued income Prepayments	9,382 98 9,480	- - -
	127,800	50,989

Note 10. Trade and other receivables (continued)

Accounting policy for trade and other receivables

Trade receivables are initially recognised at fair value and subsequently measured at amortised cost using the effective interest method, less any allowance for expected credit losses. Trade receivables are generally due for settlement within 30 days.

Note 11. Property, plant and equipment

	2023 \$	2022 \$
Leasehold improvements - at cost	248,241	248,241
Less: Accumulated depreciation	(208,235) 40,006	(205,235) 43,006
Plant and equipment - at cost	31,018	30,659
Less: Accumulated depreciation	<u>(26,455)</u> 4,563	(24,743) 5,916
	44,569	48,922

Reconciliations of the carrying values at the beginning and end of the current and previous financial year are set out below:

	Leasehold improvements	Plant and equipment	Total \$
Balance at 1 July 2021	44,442	7,944	52,386
Additions	1,755	-	1,755
Depreciation	(3,191)	(2,028)	(5,219)
Balance at 30 June 2022	43,006	5,916	48,922
Additions	-	359	359
Depreciation	(3,000)	(1,712)	(4,712)
Balance at 30 June 2023	40,006	4,563	44,569

Accounting policy for property, plant and equipment

Items of property, plant and equipment are measured at cost or fair value as applicable, less accumulated depreciation. Any gain or loss on disposal of an item of property, plant and equipment is recognised in profit or loss.

Plant and equipment is stated at historical cost less accumulated depreciation and impairment. Historical cost includes expenditure that is directly attributable to the acquisition of the items.

Depreciation is calculated on a diminishing value and straight-line basis to write off the net cost of each item of property, plant and equipment over their expected useful lives as follows:

Leasehold improvements 1 to 40 years Plant and equipment 2.5 to 5 years

The residual values, useful lives and depreciation methods are reviewed, and adjusted if appropriate, at each reporting date.

Leasehold improvements are depreciated over the unexpired period of the lease or the estimated useful life of the assets.

An item of property, plant and equipment is derecognised upon disposal or when there is no future economic benefit to the company. Gains and losses between the carrying amount and the disposal proceeds are taken to profit or loss.

Note 11. Property, plant and equipment (continued)

Changes in estimates

During the financial year, the company assessed estimates used for property, plant and equipment including useful lives, residual values, and depreciation methods. There were no changes in estimates for the current reporting period.

Note 12. Right-of-use assets

	2023 \$	2022 \$
Land and buildings - right-of-use Less: Accumulated depreciation	494,043 (379,225)	490,425 (348,909)
	114,818	141,516

Reconciliations of the carrying values at the beginning and end of the current and previous financial year are set out below:

	Land and buildings \$
Balance at 1 July 2021 Remeasurement adjustments Depreciation expense	10,554 152,875 (21,913)
Balance at 30 June 2022 Remeasurement adjustments Depreciation expense	141,516 3,616 (30,314)
Balance at 30 June 2023	114,818

Accounting policy for right-of-use assets

A right-of-use asset is recognised at the commencement date of a lease. The right-of-use asset is initially measured at cost, which comprises the initial amount of the lease liability adjusted for costs to dismantle and remove the underlying asset or to restore the underlying asset or the site on which it is located, less any lease incentives received.

Right-of-use assets are depreciated on a straight-line basis over the unexpired period of the lease or the estimated useful life of the asset, whichever is the shorter. Right-of-use assets are subject to impairment or adjusted for any remeasurement of lease liabilities.

Refer to note 15 for more information on lease arrangements.

Note 13. Intangible assets

	2023 \$	2022 \$
Franchise fee	43,578	43,578
Less: Accumulated amortisation	(35,540)	(33,302)
	8,038	10,276
Franchise renewal fee	167,892	167,892
Less: Accumulated amortisation	(127,722)	(116,529)
	40,170	51,363
	48,208	61,639

Note 13. Intangible assets (continued)

Reconciliations of the carrying values at the beginning and end of the current and previous financial year are set out below:

	Franchise fee \$	Franchise renewal fee \$	Total \$
Balance at 1 July 2021	1,682	8,393	10,075
Additions	10,832	54,163	64,995
Amortisation expense	(2,238)	(11,193)	(13,431)
Balance at 30 June 2022	10,276	51,363	61,639
Amortisation expense	(2,238)	(11,193)	(13,431)
Balance at 30 June 2023	8,038	40,170	48,208

Additions

During the previous financial year, the Roleystone & Karragullen franchise fee was renewed. It is being amortised over five years to April 2027.

Accounting policy for intangible assets

Intangible assets of the company relate to the franchise fees paid to Bendigo Bank which conveys the right to operate the Community Bank franchise.

Intangible assets are measured on initial recognition at cost. Subsequent expenditure is capitalised only when it increases the future economic benefits embodied in the specific asset to which it relates.

The franchise fees paid by the company are amortised over their useful life and assessed for impairment whenever impairment indicators are present.

The estimated useful life and amortisation method for the current and comparative periods are as follows:

<u>Asset class</u>	<u>Method</u>	<u>Useful life</u>	Expiry/renewal date
Franchise fee	Straight-line	Over the franchise term (5 years)	April 2027
Franchise renewal fee	Straight-line	Over the franchise term (5 years)	April 2027

Amortisation methods, useful life, and residual values are reviewed and adjusted, if appropriate, at each reporting date.

Change in estimates

During the financial year, the company assessed estimates used for intangible assets including useful lives, residual values, and amortisation methods. There were no changes in estimates for the current reporting period.

Note 14. Trade and other payables

	2023 \$	2022 \$
Current liabilities		
Trade payables	291	6,022
Other payables and accruals	68,134	42,082
	<u>68,425</u> _	48,104
Non-current liabilities Other payables and accruals	29,001	43,502

Note 14. Trade and other payables (continued)

Accounting policy for trade and other payables

These amounts represent liabilities for goods and services provided to the company prior to the end of the financial year and which are unpaid. Due to their short-term nature they are measured at amortised cost and are not discounted. The amounts are unsecured and are usually paid within 30 days of recognition.

Where the company is liable to settle the amount within 12 months of the reporting date, the liability is classified as current. All other obligations are classified as non-current.

Note 15. Lease liabilities

	2023 \$	2022 \$
Current liabilities Land and buildings lease liabilities Unexpired interest	32,184 (4,000)	31,087 (4,929)
	28,184	26,158
Non-current liabilities Land and buildings lease liabilities Unexpired interest	101,404 (4,862)	132,966 (8,696)
	96,542	124,270
Reconciliation of lease liabilities	2023 \$	2022 \$
Opening balance Remeasurement adjustments Lease interest expense Lease payments - total cash outflow	150,428 3,616 5,018 (34,336)	26,720 156,779 3,358 (36,429)
	124,726	150,428
Maturity analysis	2023 \$	2022 \$
Not later than 12 months Between 12 months and 5 years	32,184 101,404	31,087 132,966
	133,588	164,053

Accounting policy for lease liabilities

Lease liabilities were measured at amounts equal to the present value of enforceable future payments of the term reasonably expected to be exercised, discounted at the appropriate incremental borrowing rate.

Lease payments included in the measurement of the lease liability comprise fixed lease payments and lease payments in a renewal option if the company is reasonably certain to exercise that option. For leases of property the company has elected not to separate lease and non-lease components when calculating the lease liability.

The company has applied judgement in estimating the remaining lease term including the effects of any extension options reasonably expected to be exercised, applying hindsight where appropriate.

Note 15. Lease liabilities (continued)

The lease liability is remeasured when there is a change in future lease payments arising from a change in an index or rate, if the company changes its assessment of whether it will exercise an extension option, or if there is a revised insubstance fixed lease payment.

The company assesses at the lease commencement date whether it is reasonably certain to exercise extension options. The company reassesses whether it is reasonably certain to exercise the options if there is a significant event or significant change in circumstances within its control.

Where the company is a lessee for the premises to conduct its business, extension options are included in the lease term except when the company is reasonably certain not to exercise the extension option. This is due to the significant disruption of relocating premises and the loss on disposal of leasehold improvements fitted out in the leased premises.

When the lease liability is remeasured in this way, a corresponding adjustment is made to the carrying amount of the right-of-use asset, or is recorded in profit or loss if the carrying amount of the right-of-use asset has been reduced to nil.

The company's lease portfolio includes:

Lease	Discount rate	Non-cancellable term	Renewal options available	Reasonably certain to exercise options	Lease term end date used in calculations
Roleystone & Karragullen branch	3.54%	5 years	N/A	N/A	31 March 2027

Note 16. Employee benefits

	2023 \$	2022 \$
Current liabilities Annual leave Long service leave	45,822 	32,563 6,328
	<u>45,822</u>	38,891
Non-current liabilities Long service leave	8,838	4,881

Accounting policy for employee benefits

Short-term employee benefits are expensed as the related service is provided. A liability is recognised for salary and wages where the employee has provided the service but payment has not yet occurred at the reporting date. They are measured at amounts expected to be paid, plus related on-costs. Non-accumulating sick leave is expensed when the leave is taken and measured at the rates paid or payable.

An annual leave liability is recognised for the amount expected to be paid if the company has a present legal or constructive obligation to pay this amount as a result of past service provided by the employee and the obligation can be reliably estimated. The company's obligations for short-term employee benefits such as salaries and wages are recognised as part of current trade and other payables in the statement of financial position. The company's obligations for employees' annual leave and long service leave entitlements are recognised in employee benefits in the statement of financial position.

Superannuation contributions

Contributions to superannuation plans are expensed in the period in which they are incurred.

Short-term employee benefits

Liabilities for wages and salaries, including non-monetary benefits, annual leave and long service leave expected to be settled wholly within 12 months of the reporting date are measured at the amounts expected to be paid when the liabilities are settled.

Note 16. Employee benefits (continued)

Other long-term employee benefits

The company's net obligation in respect of long-term employee benefits is the amount of future benefit that employees have earned in return for their service in the current and prior reporting periods.

That benefit is discounted to determine its present value. Consideration is given to expected future wage and salary levels plus related on-costs, experience of employee departures, and years of service achieved. Expected future payments are discounted using market yields at the reporting date on high quality corporate bonds with terms to maturity and currencies that match, as closely as possible, the estimated future cash outflows.

Remeasurements are recognised in profit or loss in the period in which they arise.

Note 17. Lease make good provision

	2023 \$	2022 \$
Lease make good provision	21,896	21,135

Lease make good provision

In accordance with the branch lease agreement, the company must restore the leased premises to the original condition before the expiry of the lease term. The company has estimated the provision to be \$25,000 for the Roleystone & Karragullen Branch lease, based on experience and consideration of the expected future costs to remove all fittings and the ATM as well as the cost to remedy any damages caused during the removal process. The lease is due to expire on March 2027 at which time it is expected the face-value costs to restore the premises will fall due.

Accounting policy for provisions

Provisions are recognised when the company has a present (legal or constructive) obligation as a result of a past event, it is probable the company will be required to settle the obligation, and a reliable estimate can be made of the amount of the obligation. The amount recognised as a provision is the best estimate of the consideration required to settle the present obligation at the reporting date, taking into account the risks and uncertainties surrounding the obligation. The provisions are discounted using a current pre-tax rate specific to the liability. The increase in the provision resulting from the passage of time is recognised as a finance cost.

Note 18. Issued capital

	2023	2022	2023	2022
	Shares	Shares	\$	\$
Ordinary shares - fully paid	658,861	658,861	658,861	658,861

Accounting policy for issued capital

Ordinary shares are recognised at the fair value of the consideration received by the company being \$1 per share. Any transaction costs arising on the issue of ordinary shares are recognised directly in equity as a reduction of the share proceeds received.

Rights attached to issued capital

Ordinary shares

Voting rights

Subject to some limited exceptions, each member has the right to vote at a general meeting.

On a show of hands or a poll, each member attending the meeting (whether they are attending the meeting in person or by attorney, corporate representative or proxy) has one vote, regardless of the number of shares held. However, where a person attends a meeting in person and is entitled to vote in more than one capacity (for example, the person is a member and has also been appointed as proxy for another member) that person may only exercise one vote on a show of hands. On a poll, that person may exercise one vote as a member and one vote for each other member that person represents as duly appointed attorney, corporate representative or proxy.

Note 18. Issued capital (continued)

The purpose of giving each member only one vote, regardless of the number of shares held, is to reflect the nature of the company as a community based company, by providing that all members of the community who have contributed to the establishment and ongoing operation of the Community Bank branch have the same ability to influence the operation of the company.

Dividends

Generally, dividends are payable to members in proportion to the amount of the share capital paid up on the shares held by them, subject to any special rights and restrictions for the time being attaching to shares. The franchise agreement with Bendigo Bank contains a limit on the level of profits or funds that may be distributed to shareholders. There is also a restriction on the payment of dividends to certain shareholders if they have a prohibited shareholding interest (see below).

Transfer

Generally, ordinary shares are freely transferable. However, the directors have a discretion to refuse to register a transfer of shares.

Subject to the foregoing, shareholders may transfer shares by a proper transfer effected in accordance with the company's constitution and the *Corporations Act 2001*.

Prohibited shareholding interest

A person must not have a prohibited shareholding interest in the company.

In summary, a person has a prohibited shareholding interest if any of the following applies:

- They control or own 10% or more of the shares in the company (the "10% limit").
- In the opinion of the board they do not have a close connection to the community or communities in which the company
 predominantly carries on business (the "close connection test").
- Where the person is a shareholder, after the transfer of shares in the company to that person the number of shareholders in the company is (or would be) lower than the base number (the "base number test"). The base number is 300. As at the date of this report, the company had 333 shareholders (2022: 333 shareholders).

As with voting rights, the purpose of this prohibited shareholding provision is to reflect the community-based nature of the company.

Where a person has a prohibited shareholding interest, the voting and dividend rights attaching to the shares in which the person (and their associates) has a prohibited shareholding interest in are suspended.

The board has the power to request information from a person who has (or is suspected by the board of having) a legal or beneficial interest in any shares in the company or any voting power in the company, for the purpose of determining whether a person has a prohibited shareholding interest. If the board becomes aware that a member has a prohibited shareholding interest, it must serve a notice requiring the member (or the member's associate) to dispose of the number of shares the board considers necessary to remedy the breach. If a person fails to comply with such a notice within a specified period (that must be between three and six months), the board is authorised to sell the specified shares on behalf of that person. The holder will be entitled to the consideration from the sale of the shares, less any expenses incurred by the board in selling or otherwise dealing with those shares.

In the constitution, members acknowledge and recognise that the exercise of the powers given to the board may cause considerable disadvantage to individual members, but that such a result may be necessary to enforce the prohibition.

Note 19. Retained earnings/(accumulated losses)

	2023 \$	2022 \$
Accumulated losses at the beginning of the financial year Profit after income tax expense for the year Dividends paid (note 21)	(109,378) 419,418 (32,943)	(157,979) 81,544 (32,943)
Retained earnings/(accumulated losses) at the end of the financial year	277,097	(109,378)

Note 20. Capital management

The board's policy is to maintain a strong capital base so as to sustain future development of the company. The board monitor the return on capital and the level of distributions to shareholders. Capital is represented by total equity as recorded in the statement of financial position.

In accordance with the franchise agreement, in any 12 month period the funds distributed to shareholders shall not exceed the distribution limit.

The distribution limit is the greater of:

- 20% of the profit or funds of the company otherwise available for distribution to shareholders in that 12 month period;
 and
- subject to the availability of distributable profits, the relevant rate of return multiplied by the average level of share capital of the company over that 12 month period where the relevant rate of return is equal to the weighted average interest rate on 90 day bank bills over that 12 month period plus 5%.

The board is managing the growth of the business in line with this requirement. There are no other externally imposed capital requirements, although the nature of the company is such that amounts will be paid in the form of charitable donations and sponsorship. Charitable donations and sponsorship paid for the financial year can be seen in the statement of profit or loss and other comprehensive Income.

There were no changes in the company's approach to capital management during the year.

Note 21. Dividends

Dividends provided for and paid during the period

The following dividends were provided for and paid to shareholders during the financial year as presented in the Statement of changes in equity and Statement of cash flows.

	2023 \$	2022 \$
Fully franked dividend of nil cents per share (2022: 5 cents) Unfranked dividend of 5 cents per share (2022: nil cents)	32,943	32,943
	32,943	32,943

Note 21. Dividends (continued)

Franking credits

	2023 \$	2022 \$
Franking account balance at the beginning of the financial year	62,884	49,833
Franking credits (debits) arising from income taxes paid (refunded)	8,760	24,032
Franking debits from the payment of franked distributions		(10,981)
	71,644	62,884
Franking transactions that will arise subsequent to the financial year end:		
Balance at the end of the financial year	71,644	62,884
Franking credits (debits) that will arise from payment (refund) of income tax	126,964	(5,370)
Franking credits available for future reporting periods	198,608	57,514

The ability to utilise franking credits is dependent upon the company's ability to declare dividends. The tax rate at which future dividends will be franked is 25%.

Accounting policy for dividends

Dividends are recognised in the financial year they are declared.

Note 22. Financial instruments

	2023 \$	2022 \$
Financial assets		
Trade and other receivables	127,702	50,989
Cash and cash equivalents	1,005,615	528,533
	1,133,317	579,522
Financial liabilities		
Trade and other payables	97,426	91,606
Lease liabilities	124,726	150,428
	222,152_	242,034

Accounting policy for financial instruments

A financial instrument is any contract that gives rise to a financial asset of one entity and a financial liability or equity instrument of another entity. The company's financial instruments include trade debtors and creditors, cash and cash equivalents and lease liabilities.

Trade receivables are initially recognised at the transaction price when they originated. All other financial assets and financial liabilities are initially measured at fair value plus transaction costs (where applicable), when the company becomes a party to the contractual provisions of the instrument. These assets and liabilities are subsequently measured at amortised cost using the effective interest method.

Financial assets are derecognised where the contractual rights to receipt of cash flows expires or the rights are transferred to another party whereby the entity no longer has any significant continuing involvement in the risks and rewards associated with the asset. Financial liabilities are derecognised when its contractual obligations are discharged, cancelled, or expire. Any gain or loss on derecognition is recognised in profit or loss.

Financial assets and financial liabilities are offset and the net amount presented in the statement of financial position when, and only when, the company currently has a legally enforceable right to set off the amounts and intends either to settle them on a net basis or to realise the asset and settle the liability simultaneously.

Note 22. Financial instruments (continued)

Financial risk management

The company has exposure to credit, liquidity and market risk arising from financial instruments. The company's overall risk management program focuses on the unpredictability of financial markets and seeks to minimise potential adverse effects on the financial performance of the company. The company does not use derivative instruments. Risk management is carried out directly by the board.

Market risk

Market risk is the risk that changes in market prices - e.g. foreign exchange rates, interest rates, and equity prices - will affect the company's income or the value of its holdings in financial instruments. The objective of market risk management is to manage and control market risk exposures within acceptable parameters, while optimising the return. The company has no exposure to any transactions denominated in a currency other than Australian dollars.

Interest-bearing assets and liabilities are held with Bendigo Bank and earnings on those are subject to movements in market interest rates. The company held cash and cash equivalents of \$1,005,615 at 30 June 2023 (2022: \$528,533).

Price risk

The company is not exposed to equity securities price risk as it does not hold investments for sale or at fair value. The company is not exposed to commodity price risk.

Credit risk

Credit risk is the risk of financial loss to the company if a customer or counterparty to a financial instrument fails to meet its contractual obligations, and arises principally from the company's receivables from customers.

The company's franchise agreement limits the company's credit exposure to one financial institution, being Bendigo Bank. The company monitors credit worthiness through review of credit ratings, Bendigo Bank is rated BBB+ on Standard & Poor's credit ratings.

Liquidity risk

Liquidity risk is the risk that the company will encounter difficulty in meeting the obligations associated with its financial liabilities that are settled by delivering cash or another financial asset. The company's approach to managing liquidity is to ensure, as far as possible, that it will have sufficient liquidity to meet its liabilities when they are due, under both normal and stressed conditions, without incurring unacceptable losses or risking damage to the company's reputation.

Exposure to liquidity risk

The following are the remaining contractual maturities of financial liabilities. The contractual cash flow amounts are gross and undiscounted and therefore may differ from their carrying amount in the statement of financial position.

2023	1 year or less \$	Between 1 and 5 years \$	Over 5 years	Remaining contractual maturities \$
Trade and other payables	68,425	29,001	-	97,426
Lease liabilities	32,184	101,404	-	133,588
Total non-derivatives	100,609	130,405		231,014
2022	1 year or less \$	Between 1 and 5 years \$	Over 5 years	Remaining contractual maturities \$
Trade and other payables	48,104	43,502	_	91,606
Lease liabilities	31,087	132,966	-	164,053
Total non-derivatives	79,191	176,468		255,659

Note 23. Key management personnel disclosures

The following persons were directors of Roleystone-Karragullen Financial Services Limited during the financial year and/or up to the date of signing of these Financial Statements.

Kate Mills Gail Beverley Sampson Michael Frank Cirillo Margitta Sybil Docters Van Leeuwen Kaisa Maaria Freeman Veronica Mary Hansen Vaidyanathan Srikrishnan Chelakkara Lorenzo 'Laurie' Scidone

No director of the company receives remuneration for services as a company director or committee member.

There are no executives within the company whose remuneration is required to be disclosed.

Note 24. Related party transactions

The following transactions occurred with related parties:

	2023 \$	2022 \$
Melissa Anstey provided the company with accounting services. The total benefit received was:	_	11,517
Victoria Corcoran received payment for providing administration services. The total benefit received was:	-	2,926

Transactions between related parties are on normal commercial terms and conditions no more favourable than those available to other parties unless otherwise stated.

Note 25. Remuneration of auditors

During the financial year the following fees were paid or payable for services provided by Andrew Frewin Stewart, the auditor of the company:

	2023 \$	2022 \$
Audit services Audit or review of the financial statements	5,400	5,200
Other services Taxation advice and tax compliance services General advisory services Share registry services	660 3,550 4,437	600 3,090 4,147
	8,647	7,837
	14,047	13,037

Note 26. Reconciliation of profit after income tax to net cash provided by operating activities

	2023 \$	2022 \$
Profit after income tax expense for the year	419,418	81,544
Adjustments for:		
Depreciation and amortisation Lease liabilities interest	48,457 5,018	40,563 3,358
Change in operating assets and liabilities:		
Increase in trade and other receivables	(76,811)	(286)
Decrease in income tax refund due	5,370	7,974
Decrease/(increase) in deferred tax assets	(1,165)	6,997
Increase/(decrease) in trade and other payables	19,002	(17,447)
Increase in provision for income tax	126,964	(47.057)
Increase/(decrease) in employee benefits	10,888	(17,857)
Increase in other provisions	761_	1,025
Net cash provided by operating activities	557,902	105,871
Note 27. Earnings per share		
	2023 \$	2022 \$
Profit after income tax	419,418	81,544
	Number	Number
Weighted average number of ordinary shares used in calculating basic earnings per share	658,861	658,861
Weighted average number of ordinary shares used in calculating diluted earnings per share	658,861	658,861
	Cents	Cents
Basic earnings per share Diluted earnings per share	63.66 63.66	12.38 12.38

Accounting policy for earnings per share

Basic and diluted earnings per share is calculated by dividing the profit attributable to the owners of Roleystone-Karragullen Financial Services Limited, by the weighted average number of ordinary shares outstanding during the financial year.

Note 28. Commitments

The company has no commitments contracted for which would be provided for in future reporting periods.

Note 29. Contingencies

There were no contingent liabilities or contingent assets at the date of this report to affect the financial statements.

Note 30. Events after the reporting period

No matter or circumstance has arisen since 30 June 2023 that has significantly affected, or may significantly affect the company's operations, the results of those operations, or the company's state of affairs in future financial years.

Directors' declaration

Roleystone-Karragullen Financial Services Limited Directors' declaration 30 June 2023

In the directors' opinion:

- the attached financial statements and notes comply with the Corporations Act 2001, the Accounting Standards, the
 Corporations Regulations 2001 and other mandatory professional reporting requirements;
- the attached financial statements and notes comply with International Financial Reporting Standards as issued by the International Accounting Standards Board as described in the notes to the financial statements;
- the attached financial statements and notes give a true and fair view of the company's financial position as at 30 June 2023 and of its performance for the financial year ended on that date; and
- there are reasonable grounds to believe that the company will be able to pay its debts as and when they become due
 and payable.

Signed in accordance with a resolution of directors made pursuant to section 295(5)(a) of the Corporations Act 2001.

On behalf of the directors

Kate Mills Chair

28 August 2023

Independent audit report



Andrew Frewin Stewart 61 Bull Street Bendigo VIC 3550 ABN: 65 684 604 390 afs@afsbendigo.com.au (03) 5443 0344

Independent auditor's report to the Directors of Roleystone-Karragullen Financial Services Limited

Report on the Audit of the Financial Report

Opinion

We have audited the financial report of Roleystone-Karragullen Financial Services Limited (the company), which comprises:

- Statement of financial position as at 30 June 2023
- Statement of profit or loss and other comprehensive income
- Statement of changes in equity
- Statement of cash flows
- Notes to the financial statements, including a summary of significant accounting policies
- The directors' declaration of the company.

In our opinion, the accompanying financial report of Roleystone-Karragullen Financial Services Limited, is in accordance with the *Corporations Act 2001*, including:

- i. giving a true and fair view of the company's financial position as at 30 June 2023 and of its financial performance for the year ended on that date; and
- ii. complying with Australian Accounting Standards and the Corporations Regulations 2001.

Basis for Opinion

We conducted our audit in accordance with Australian Auditing Standards. Our responsibilities under those standards are further described in the *Auditor's Responsibilities for the Audit of the Financial Report* section of our report.

We are independent of the company in accordance with the auditor independence requirements of the *Corporations Act 2001* and the ethical requirements of the Accounting Professional and Ethical Standards Board's *APES 110 Code of Ethics for Professional Accountants (including Independence Standards)* (the Code) that are relevant to our audit of the financial report in Australia. We have also fulfilled our other ethical responsibilities in accordance with the Code.

We believe that the audit evidence we have obtained is sufficient and appropriate to provide a basis for our audit opinion.



Andrew Frewin Stewart 61 Bull Street Bendigo VIC 3550 ABN: 65 684 604 390 afs@afsbendigo.com.au (03) 5443 0344

Other Information

The other information comprises the information included in the company's annual report for the year ended 30 June 2023, but does not include the financial report and our auditor's report thereon. The annual report may also include "other information" on the company's operations and financial results and financial position as set out in the financial report, typically in a Chairman's report and Manager's report, and reports covering governance and shareholder matters.

The directors are responsible for the other information. The annual report is expected to be made available to us after the date of this auditor's report.

Our opinion on the financial report does not cover the other information and accordingly we will not express any form of assurance conclusion thereon.

Our responsibility is to read the other information identified above when it becomes available and, in doing so, consider whether the other information is materially inconsistent with the financial report or our knowledge obtained in the audit, or otherwise appears to be materially misstated.

If we identify that a material inconsistency appears to exist when we read the annual report (or become aware that the other information appears to be materially misstated), we will discuss the matter with the directors and where we believe that a material misstatement of the other information exists, we will request management to correct the other information. We have nothing to report in this regard.

Responsibilities of the Directors for the Financial Report

The directors of the company are responsible for the preparation of the financial report that it gives a true and fair view in accordance with Australian Accounting Standards and the *Corporations Act 2001* and for such internal control as the directors determine is necessary to enable the preparation of the financial report that is free from material misstatement, whether due to fraud or error.

In preparing the financial report, the directors are responsible for assessing the company's ability to continue as a going concern, disclosing as applicable, matters related to going concern and using the going concern basis of accounting unless the directors either intend to liquidate the company or cease operations, or have no realistic alternative but to do so.

The directors are responsible for overseeing the company's financial reporting process.

Auditor's responsibilities for the Audit of the Financial Report

Our objectives are to obtain reasonable assurance about whether the financial report as a whole is free from material misstatement, whether due to fraud or error, and to issue an auditor's report that includes our opinion. Reasonable assurance is a high level of assurance, but is not a guarantee that an audit conducted in accordance with the Australian Auditing Standards will always detect a material misstatement when it exists.

Roleystone-Karragullen Financial Services Limited Independent audit report (continued)



Andrew Frewin Stewart 61 Bull Street Bendigo VIC 3550 ABN: 65 684 604 390 afs@afsbendigo.com.au (03) 5443 0344

Misstatement can arise from fraud or error and are considered material if, individually or in aggregate, they could reasonably be expected to influence the economic decisions of users taken on the basis of this financial report.

As part of an audit in accordance with the Australian Auditing Standards, we exercise professional judgement and maintain professional scepticism throughout the audit. We also:

- Identify and assess the risks of material misstatement of the financial report, whether due to fraud or error, design and perform audit procedures responsive to those risks, and obtain audit evidence that is sufficient and appropriate to provide a basis for our opinion. The risk of not detecting a material misstatement resulting from fraud is higher than for one resulting from error, as fraud may involve collusion, forgery, intentional omissions, misrepresentations, or the override of internal control.
- Obtain an understanding of internal control relevant to the audit in order to design audit procedures
 that are appropriate in the circumstances, but not for the purpose of expressing an opinion on the
 effectiveness of the company's internal control.
- Evaluate the appropriateness of accounting policies used and the reasonableness of accounting estimates and related disclosures made by the directors.
- Conclude on the appropriateness of the directors' use of the going concern basis of accounting and, based on the audit evidence obtained, whether a material uncertainty exists related to events or conditions that may cast significant doubt on the company's ability to continue as a going concern. If we conclude that a material uncertainty exists, we are required to draw attention in our auditor's report to the related disclosures in the financial report or, if such disclosures are inadequate, to modify our opinion. Our conclusions are based on the audit evidence obtained up to the date of our auditor's report. However, future events or conditions may cause the company to cease to continue as a going concern.
- Evaluate the overall presentation, structure and content of the financial report, including the
 disclosures, and whether the financial report represents the underlying transactions and events in a
 manner that achieves fair presentation.

We communicate with the directors regarding, among other matters, the planned scope and timing of the audit and significant audit findings, including any significant deficiencies in internal control that we identify during our audit.

Andrew Frewin Stewart 61 Bull Street, Bendigo, Vic, 3550

Dated: 28 August 2023

Joshua Griffin Lead Auditor Community Bank \cdot Roleystone Karragullen Shop 2, 21 Jarrah Road,

Roleystone WA 6111 Phone: 08 93977466

Email: Roley stone-Karragullen Mailbox @bendigoadelaide.com. au

Web: bendigobank.com.au/roleystonekarragullen

Franchisee: Roleystone-Karragullen Financial Sermices Limited

ABN: 66 121 609 390 Suite 1, 1 Kalamunda Road, Kalamunda WA 6076 Email: kaisa@rkfs.com.au

Share Registry:

AFS & Associates Pty Ltd PO Box 454, Bendigo VIC 3552

Phone: 03 5443 0344 Fax: 03 5443 5304

Email: shareregistry@afsbendigo.com.au



This Annual Report has been printed on 100% Recycled Paper

