## **Stonnington Community Financial Services Ltd**



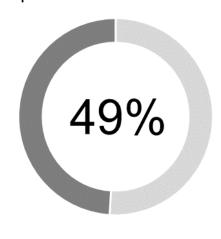
Projects Funded

14

Community Project Investment

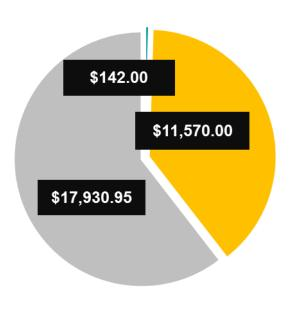
\$29,642.95

## **Biggest Impact Area**Sport & Recreation



Total Investment by Theme

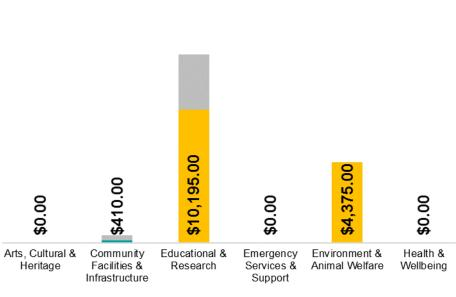
- Donations
- Grants
- Sponsorships



This chart (above) demonstrates the highest percentage of funds distributed across the three themes, (Donations, Grants and Sponsorships), into a particular sector; the sector with the largest portion of contributions.

- Donations
- Grants
- Sponsorships

This graph (right) showcases the total contributions by theme (Donations, Grants and Sponsorships), broken down by sector (Health & Wellbeing, Sport & Recreation etc.), to highlight overall investment.



Sport &

Recreation